

CENTURY PROPERTIES GROUP

Analysts Presentation April 2016



STRICTLY CONFIDENTIAL

IMPORTANT NOTICE AND DISCLAIMER



These materials have been prepared by Century Properties Group, Inc. (together with its subsidiaries, "CPGI", the "Company", or "Century"), and have not been independently verified. No representation or warranty, expressed or implied, is made and no reliance should be placed on the accuracy, fairness or completeness of the information presented in these materials.

Neither the Company nor any of its affiliates, advisers or representatives accepts any liability whatsoever for any loss howsoever arising from any information presented in these materials. The information presented or contained in these materials is subject to change without notice and its accuracy is not guaranteed. These materials contain statements that constitute forward-looking statements. These statements include descriptions regarding the intent, belief or current expectations of Century or its officers with respect to the consolidated results of operations and financial condition of Century. These statements can be recognized by the use of words such as "targets", "believes", "expects", "aims", "intends", "will", "may", "anticipates", "would", "plans", "could", "predicts", "projects", "estimates", "foresees," or words of similar meaning. Such forward-looking statements are not guarantees of future performance and involve risks and uncertainties, and actual results may differ from those in the forward-looking statements as a result of various factors and assumptions. Century has no obligation and does not undertake to revise forward-looking statements to reflect future events or circumstances.

Representative examples of these factors and assumptions include (without limitation) general industry and economic conditions, interest rate trends, cost of capital and capital availability, availability of real estate properties, competition from other companies and venues for sale of projects, shifts in customer demands, customers and partners, changes in operating expenses, including employee wages, benefits and training, governmental and public policy changes and continued availability of financing in the amounts and the terms necessary to support future business.

TABLE OF CONTENTS



- Financial Performance
- 2 Key Messages
- 3 Construction Updates

KEY INCOME STATEMENT ACCOUNTS



P Millions	FY 2015	FY 2014
Revenues*	10,381	12,761
Cost and expenses	8,250	9,589
Income before income tax	2,130	3,171
Provision for income tax	611	1,012
Net income	1,519	2,158

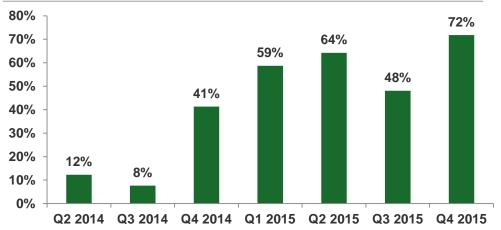
INCREASING RECURRING INCOME FROM MALL



Leasing Revenue increased by 51% with full year of operation of Century City Mall

Leasing Revenue	Php millions	
2014	207.0	
2015	311.7	

Average Increase in Mall Foot Traffic (% change vs March 2014)



- Century City Mall's foot traffic has significantly increased in Q4 2015 since its opening in March 2014
- The increase in average mall foot traffic was sustained as Century
 City Mall steadily gained interest from mall goers



Century City Mall Project Details

Launched: 2011Completion: 2013

Opening date: March 2014

5-story mall with 3 basement levels

■ 523 parking slots

17,000 sq. m. net leasable area

■ 95% leased out, 100% reserved as of March 2016

 Average rental rate as of March 2016: Php924 per sq.m (blended)

STABLE REVENUES FROM PROPERTY MANAGEMENT



Total Revenues from Property Management

	PHP millions		
2013	254.4		
2014	285.7		
2015	297.4		

Largest Independent Property Manager with 54 Buildings Totaling 2.6M sqm under Management

As of December 2015	No. of projects	GFA ('000 sqm)
Residential	21	1,273
Commercial	27	1,294
Total	48	2,568

Notable Projects Under Management

- Asian Development Bank
- Makati Medical Center
- Pacific Star Building
- Globe Telecom Plaza
- PNB Building
- BPI Buendia Center
- One San Miguel Avenue









KEY BALANCE SHEET ACCOUNTS



	As of December 2015	As of December 2014
Cash & cash equivalents	2,008	1,429
Total Assets	37,479	31,650
Total Borrowings	13,916	10,931
Net Debt	11,908	9,502
Total Stockholders Equity	14,634	13,304
Current Ratio	2.8x	2.8x
Debt-to-Equity Ratio	1.0x	0.8x
Net Debt-to-Equity Ratio	0.8x	0.7x

CASH FLOW STATEMENT



Php Million	2012	2013	2014	2015
Cash Flow from Operations	(3,414)	(1,633)	(3,069)	(1,086)
Cash Flow from Investing	(863)	(1,499)	(1,097)	(967)
Cash Flow from Financing	4,812	3,671	4,157	2,633
Change in Cash	535	537	(10)	579
Beginning Cash	367	902	1,439	1,429
Ending Cash	902	1,439	1,429	2,008

COLLECTIONS AND BALANCE SHEET



Century's liquidity continues to improve every year due to its growing collections, strong presales and receivables, and substantial support from the banking community

- Century's collections have significantly grown by 15% in 2015
 - The Company has collected Php1B in December 2015, which is the highest collection by the Company for a single month, bringing its FY 2015 collections to Php9.8B; this represents a 15% growth over FY 2014 collections of Php8.5B
 - Mortgage financing takeout also increased in 2015, with 16 banks supporting CPGI projects
- Century's balance sheet and support from banks have remained strong going into 2016
 - CPG's cash in bank stood at Php2B as of December 2015
 - Its receivables was at Php39.6B by end of 2015, Php9.4B of which are already >20% seasoned
 - The Company got approvals for Php10.4B from 11 banks in 2015

SIGNIFICANT GROWTH SINCE IPO



In Million Php	2011	2015	4-Year CAGR
Revenue	4,702	10,381	21.9%
NIBT	1,247	2,130	14.3%
NIAT	866	1,519	15.1%
	2011	2015	Change
Amount of Credit Facilities (Php M)	2,395	13,998	11,603
Interest Rate (1)	8.9%	6.5%	2.4%
Un-Booked Revenue	24,801	26,046	5.0%
	2011 to September 2015		
# of Projects Completed	12 (Gramercy, Knightsbridge, Rio, Santorini, St. Tropez, Century City Mall, Centuria, Osmena West, Niagara, Positano, Sutherland, Milano)		
Units Completed	7,667 units		
GFA Completed	639,992 sq.m		

PROJECT COMPLETIONS AT CPG'S SIX MASTER-PLANNED DEVELOPMENTS ARE ON TRACK



- At Century City, CPG has completed three residential towers and two commercial projects,
 Century City Mall and Centuria Medical Makati
- Another five towers have been delivered at Azure Urban Resort Residences in Paranaque City, two at Acqua Private Residences in Mandaluyong City, and one at the Residences at Commonwealth in Quezon City
- New housing units continue to be built at Century's Canyon Ranch in Carmona, Cavite
- On site ground works continue at The Residences at Azure North in San Fernando,
 Pampanga in preparation for land development and the subsequent construction of its first two towers

CPG SUCCESSFULLY TURNED OVER SIX RESIDENTIAL TOWERS IN 2015

- CENTURY PROPERTIES PRUIDING PASSION
- 6 buildings with total units of 3,068, GFA of 234,000 sqm of gross floor area and sales value of Php15.2 Bn (VAT inclusive)
- This includes 1 building in Century City, 2 buildings in Acqua, 2 buildings in Azure, and 1 building in Commonwealth



OSMENA WEST COMMONWEALTH COMPLETED IN JAN 2015



NIAGARA AT ACQUA COMPLETED IN FEB 2015



POSITANO AT THE AZURE COMPLETED IN JUN 2015



SUTHERLAND AT ACQUA COMPLETED IN OCT 2015



MIAMI AT THE AZURE DEC 2015



MILANO CENTURY CITY DEC 2015

CENTURY 2020



We are timing our market launches to match market opportunities and needs

- Capital expenditures from 2016 through 2020 is estimated at P25 billion, consisting of both capex for residential and leasing assets.
- From 2016 through 2019, CPG will deliver another 20 towers comprising of close to 10,300 residential and units, gross floor area of 751,000 square meters, and total sales value of about P58.95 billion.
- By 2019, CPG plans to have around 234,000 square meters of office and retail space for lease.

CENTURIA MEDICAL MAKATI



Completed in December 2014



- A one-stop information technology outpatient medical facility that offers clinic and office spaces for sale to doctors and wellness practitioners
- Consist of office suites both for sale and for lease
- Equipped with hospital-grade facilities to ensure clinical efficiency and best practice medical procedures

Centuria Medical Makati Project Details

Launched: 2010Completion: 2014

- 28-story building with 5 above ground and 5 basement level parking
- 677 parking slots with 1 slot assigned to each clinic
- 157,150 sq. m net leasable area





Partner Updates

The following centers are the various medical and allied medical groups that have found their home in Centuria Medical Makati.









by Hi-Precision Diagnostics













eleData











Partner Updates

The following centers are the various medical and allied medical groups that have found their home in Centuria Medical Makati.







































Partner Updates

The following centers are the various medical and allied medical groups that have found their home in Centuria Medical Makati.































HMO Update

We have already partnered with top local and international HMOs who will refer their clients and patients to Centuria Medical Makati.

























PhilCare

Make Health Happen







LEADING EDGE HEALTHCARE SOLUTIONS





















THE MILANO LIBRARY





THE LIBRARY





TRUMP TOWER AT CENTURY CITY





TRUMP TOWER AT CENTURY CITY








(LEFT) TRUMP TOWER'S REAR SECTION, SHOWN HERE BESIDE GRAMERCY; (RIGHT) AS VIEWED FROM SEN. GIL PUYAT AVENUE, MAKATI

AZURE URBAN RESORT RESIDENCES





A view of the Miami Tower's facade



ACQUA PRIVATE RESIDENCES





(from left) Niagara, Sutherland, Dettifoss, Livingstone, Iguazu and The Pebble rising amid the Mandaluyong skyline



ACQUA PRIVATE RESIDENCES





The lobby at Acqua Sutherland, tower 2 of the 2.4 hectare master-planned residential development

